

Our purpose is to invest responsibly in social and public infrastructure that delivers long-term benefits for all stakeholders.

We aim to provide our investors with stable, long-term, inflationlinked returns, based on growing dividends and the potential for capital appreciation.

We expect to achieve this by investing in a diversified portfolio of infrastructure assets and businesses which, through our active management, meets societal and environmental needs

Northfleet Technology College, Kent, UK Photo credit: Bob Wheeler Photography

International Public Partnerships ('INPP' or the 'Company') is a responsible, long-term investor in 143 infrastructure projects and businesses with a market capitalisation of £2.4 billion¹. The portfolio consists of energy distribution, transmission, transport, education, health, justice and digital infrastructure projects and businesses, in the UK, Europe, Australia, New Zealand and North America. INPP seeks to provide its shareholders with both a long-term yield and capital growth.

- Geographically diversified investments across Europe, Australia, New Zealand and North America in a variety of sectors
- A significant degree of inflation linkage to investment returns - 0.7% projected increase in return for a 1% increase over anticipated average inflation across the portfolio
- Operational performance and income from underlying investments is predominantly founded on asset availability or regulated assets, not demand usage or other non-controllable variables
- Long-term contractual arrangements with current average remaining portfolio concession life of c.37 years
- Strong ESG credentials and an Article 8 Financial Product, as categorised under SFDR and aligned with PRI, SDGs and TCFD
- The Investment Adviser, Amber Fund Management Limited ('Amber'), has a successful track record of originating and developing investment opportunities in new sectors with low risks relative to returns
- A high degree of management and control of underlying investments to support sustained performance
- Pro-active, well-resourced and focused approach to asset and financial management engaging directly with its key stakeholders
- Changes in the global macroeconomic environment have impacted the share price of the Company and those in the wider listed investment trust sector. The Board and its Investment Adviser continue to believe the discount to the NAV at which the Company's shares are trading materially undervalues the Company. The Company has been actively considering actions that it may take to address the issue which can be seen in the Chair's Letter in the 2023 Half-yearly Financial Report.

NAV²

£3.0bn

NAV PER SHARE²

155.2p

PORTFOLIO INFLATON-LINKAGE3

0.7%

AIC ONGOING CHARGES PERCENTAGE

1.18%

DIVIDEND GROWTH4

5.0%

SHARE PRICE⁵

129.4p

NAV is defined in the Half-yearly Financial Report for the six months to 30 June 2023.

Calculated by running a 'plus 1.0%' inflation sensitivity for each investment and solving each investment's discount rate to return the original valuation. The inflation-linked return is the increase

As at 30 June 2023.

in the portfolio weighted average discount rate. Please see the Half-yearly Financial Report for further information.

Acknowledging the recent higher levels of inflation, the Company has decided to increase its 2023 dividend target to 8.13 pence per share, representing a 5% increase compared to the 2022 dividend. Beyond 2023, the Board will keep the Company's dividend policy under review, nevertheless it is currently forecasting to continue its long-term projected dividend growth rate of c.2.5%, such that the 2024 dividend target is 8.33 pence per share. The dividend in respect of the six months to 30 June 2023 of 4.06 pence per share is expected to be paid on 17 November 2023. Please note that future profit projection and dividends cannot be guaranteed. Projections are based on current estimates and may vary in future.

Bloomberg closing share price as at 30 June 2023.

LOW RISK AND DIVERSIFIED PORTFOLIO⁶

143 investments in infrastructure investments and businesses across a variety of sectors7

- Energy Transmission 22%
- Transport 18%
- Education 16%
- Gas Distribution 15%
- Waste Water 13%
- Other 16%

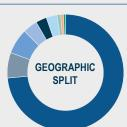


Investments are diversified by developed geographies



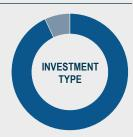
- Australia 7% Belgium 7%
- US 4%
- Germany 3%





Investments across the capital structure

- Risk Capital⁸ 94%
- Senior Debt 6%



Preference to hold majority stakes

- 100% 48%
- 50-100% 6%
- <50% 46%



Early-stage investment gives first mover advantage and maximises capital growth opportunities

- Construction 13%
- Operational 87%
- Early-Stage Investor9 67%
- Later Stage Investor¹⁰ 33%

MODE OF ACQUISITION/ INVESTMENT **STATUS**

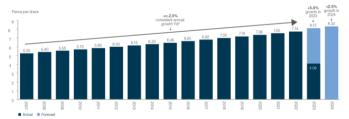
Weighted average portfolio life of c.37 years¹¹

- <20 years 42%
- 20-30 years 24%
- >30 years 34%



DIVIDENDS HISTORY AND TARGETS

DIVIDEND GROWTH



Acknowledging the recent higher levels of inflation, the Company has decided to increase its 2023 dividend target to 8.13 pence per share¹², representing a 5.0% increase compared to the 2022 dividend. Beyond 2023, the Board will keep the Company's dividend policy under review, nevertheless, it is currently forecasting to continue its long-term projected dividend growth rate of c.2.5%, such that the 2024 dividend target is 8.33 pence per share¹².

2023 Target	2024 Target	Dividend	Dividend
Dividend ¹²	Dividend ¹²	Yield ¹³	Coverage ¹⁴
8.13 pence per share	8.33 pence per share	6.3%	1.2 x

SHARE PRICE PERFORMANCE AND TSR

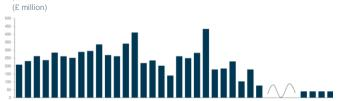
Since listing in 2006, the Company has outperformed the FTSE all-share index by 49.7% and provided Total Shareholder Return ('TSR') (share price growth plus reinvested distributions) of 182.7%, or an annualised TSR to 30 June 2023 of 6.4%15.



TSR since	Annualised TSR since IPO ¹⁵	Share	Share Price
IPO ¹⁵		Price ⁵	Discount to Nav
182.7%	6.4%	129.4p	16.6%

PROJECTED INVESTMENT RECEIPTS 16

The Company's investments are generally expected to continue to exhibit predictable cash flows, owing to the principally contracted or regulated nature of the underlying cash flows. As the Company has a large degree of visibility over the forecast cash flows of its current investments, the chart below sets out the Company's forecast investment receipts from its current portfolio before fund-level costs.



- Information provided In the charts is based on 30 June
- 2023 portfolio investment fair value.
 The majority of projects and businesses benefit from availability-based or regulated revenues. 'Other includes Family Housing for Service Personnel ('FHSP') (4%), Health (4%), Digital (2%) and Courts (2%) among other
- Risk Capital includes both investment and business level
- equity and subordinated shareholder debt.

 Early-Stage Investor investments developed or originated by the Investment Adviser or predecessor team in primary or early phase investments.
- Later Stage Investor investments acquired from a third-
- party investor in the secondary market.
 Includes non-concession entities which have potentially a
 perpetual life but assumed to have finite lives for this illustration.
- Future profit projection and dividends cannot be guaranteed. Projections are based on current estimates and may vary in future.
- 12-month forward dividend yield, based on closing share price at 30 June 2023 and 12 month forward forecast dividends on a cash basis.
- Cash dividend payments to investors are paid from net operating cash flow before capital activity as detailed in the Investor Returns section of the Half-Yearly Financial Report to 30 June 2023. Since inception in November 2006. Source:
- 15. Bloomberg. Share price appreciation plus dividends assumed to be reinvested.

 This chart is not intended to provide any future profit
- 16. forecast. Cash flows shown are projections based on the current individual asset financial models and may vary in future. Only investments committed as at 30 June 2023 are included.

RESPONSIBLE INVESTMENT

In support of its purpose, the Company is committed to responsible investment that is beneficial to its shareholders, communities, society and wider stakeholders.

The Company believes that the financial performance of its investments is linked to environmental and social success and, as such, the Company considers issues that have the potential to impact the performance of its investments, both now and in the future.

- The Company is categorised as an 'Article 8' financial product.
- The Company's Investment Adviser, Amber is a signatory of the UN-backed Principles for Responsible Investment ('PRI').
- The Company supports the 2030 Agenda for Sustainable Development adopted by the UN Member States in 2015.
 Alignment with the SDGs is a key part of the Company's approach to ESG integration.
- The Company has taken steps to strengthen the alignment of its investment activity with the objectives of the Paris Agreement and is a supporter of the recommendations of the Task Force on Climate-related Financial Disclosures ('TCFD').



- 3 Good Health and Well Being 4%
- 4 Quality Education 16%
- 6 Clean Water & Sanitation 13%
- 7 Affordable & Clean Energy 22%
- 9 Industry, Innovation and Infrastructure 18%
- 11 Sustainable Cities & Communities 23%
- 17 Peace, Justice & Strong Institutions 4%

The chart above shows the alignment of the Company's portfolio with the core SDGs described below, by Investments at Fair Value (presented clockwise from the top)



















RELATIONSHIP WITH THE INVESTMENT ADVISER

INPP, through its Investment Adviser, Amber Infrastructure Group ('Amber'), takes an active investor role to deliver best value for its shareholders. Amber employs approximately 180 staff, including across investment origination, financial and asset management services.

This operating model contrasts with that of other market participants, who often use investment advisers with smaller teams, and outsource asset management activities. Amber also identifies, develops and originates investment opportunities that meet INPP's risk/return profile, and puts these forward for initial consideration and, where appropriate, investment approval.

Under the terms of the Investment Advisory Agreement with Amber, INPP has the first right of refusal over qualifying infrastructure investments identified by Amber and for the US, by Amber's long-term investor, US Group, Hunt Companies LLC ('Hunt'). INPP's access to these opportunities broadens the base for new investments.

Certain market opportunities can take years to gestate; Amber researches and tracks particular investment opportunities from conception, through to development and consultation stages, long in advance of an investment formally coming to market. This 'developer' approach gives INPP significant early-mover advantages.



COMPANY INFORMATION LISTING **SECURITIES ON ISSUE ISIN NUMBER** LONDON STOCK EXCHANGE **1,911 MILLION** GB00B188SR50 **INDEX INCLUSION DIVIDEND PAYMENTS** SED0L FTSE ALL-SHARE, FTSE 250 HALF-YEARLY B188SR5 **ELIGIBILITY** FINANCIAL YEAR-END **TICKER** 31 DECEMBER ELIGIBLE FOR ISA/PEPS INPP.L AND SIPP TRANSFERS Heata Community Campus, Christchurch, New Zealand

COMPANY CONTACTS

CHAIR

DIRECTORS

Mike Gerrard

Julia Bond Stephanie Coxon Sally-Ann David John Le Poidevin Meriel Lenfestey Giles Frost

ADVISERS

INVESTMENT ADVISER

Amber Fund Management Ltd 3 More London Riverside London, SE1 2AQ

INDEPENDENT AUDITOR

PricewaterhouseCoopers CI LLP PO Box 321, Royal Bank Place 1 Glategny Esplanade St Peter Port, Guernsey, Channel Islands, GY1 4ND

ADMINISTRATOR AND COMPANY SECRETARY

Ocorian Administration (Guernsey) Limited PO Box 286, Floor 2, Trafalgar Court Les Banques, Guernsey, Channel Islands, GY1 4LY

REGISTERED OFFICE

FTI Consulting 200 Aldersgate Aldersgate Street London, EC1A 4HD

REGISTERED OFFICE

PO Box 286 Floor 2, Trafalgar Court Les Banques Guernsey, Channel Islands GY1 4LY

LEGAL ADVISER

Carey Olsen PO Box 98, Carey House Les Banques Guernsey, Channel Islands GY1 4BZ

CORPORATE BROKERS

Numis Securities Limited 31 Gresham Street London, EC2V 7QA

CORPORATE BANKER

Royal Bank of Scotland International 1 Glategny Esplanade St Peter Port Guernsey, Channel Islands GY1 4BQ

DISCLAIMER

The information in this document has been prepared at the direction of International Public Partnerships Limited ("INPP") solely for use at an information presentation about INPP. This document does not constitute or form part of, and should not be construed as, an offer, invitation or inducement to purchase or subscribe for any securities, it does not constitute marketing or promotional material, nor shall it or any part of it form the basis of, or be relied upon in connection with, any contract or commitment whatsoever.

The information contained in this document is not comprehensive and may be partial, incomplete or on its own be at risk of being taken out of context. This document is not intended in any way to be a substitute for a review of the annual and semi-annual reports and accounts of INPP and should not be relied on as such. The information in the section dealing with Pipeline is indicative only of the range of opportunities that may be available to INPP in the future in the event that certain projects are awarded to INPP or its Investment Advisor, Amber Fund Management Limited (the "Investment Advisor" or "AFML") or its associated companies, AFML disposes of those investments and INPP acquires those interests from AFML. This presentation explicitly does not consider risk associated with INPP and is not intended or to be taken as a comprehensive overview of the activities of INPP. No warranty or guarantee is given by the Company, AFML nor any of INPP's advisors or representatives, nor may any reliance be placed on any returns or other performance indicators or targets which may be used in this document. There is no compensation or guarantee scheme in place that applies to the Company, nor any protection from future market performance. If you invest in the Company, you should be prepared to assume the risk that you could lose some or all of your investment. This document does not constitute a recommendation nor personal advice regarding the securities of INPP. Please consult your financial or professional advisers. This document has not been approved by the UK Financial Conduct Authority,

This document has not been approved by the UK Financial Conduct Authority, the Guernsey Financial Services Commission or other relevant regulatory body. This document has not been approved by a person authorised under the Financial Services & Markets Act 2000 ("FSMA") for the purposes of section 21 FSMA. The contents of this document is not a financial promotion, nor does it constitute an invitation or inducement to engage in investment activity. If and to the extent that this document or any of its contents are deemed to be a financial promotion, INPP is relying on the exemption provided by Article 69 of the Financial Services and Markets Act 2000 (Financial Promotions) Order 2005/1529 in respect of section 21 FSMA. AFML will not be responsible to a third party for providing the protections afforded to clients of the Investment

Advisor and will not be advising a third party on investing in INPP. Other than in the UK, this document and the information contained is not intended for retail investors.

No representation or warranty, express or implied, is made as to, and no reliance should be placed on, the fairness, accuracy, completeness or correctness of the information, projections or opinions contained herein. Neither INPP, its investment adviser, AFML, not any of its associates, nor any of INPP's advisors or representatives shall have any responsibility or liability whatsoever (for negligence or otherwise) for any loss howsoever arising from any use of this document or its contents or otherwise arising in connection with this document. Without prejudice to the foregoing no responsibility is taken for any errors or omissions in this document. The information set out herein may be subject to updating, completion, revision, verification and amendment and such information may change materially without notice from time to time.

This document does not constitute a recommendation regarding the securities of INPP. The information communicated in this document contains certain statements, graphs and projections ("Statements") that are or may be forward looking. These pieces of information typically contain words such as "expects" and "anticipates" and words of similar import. Where the Statements are graphical such words are implied in that information through the shape and size of graphed information relating to future years. By their nature forward looking Statements involve risk and uncertainty because they relate to events and depend on circumstances that will occur in the future. These circumstances may or may not transpire and accordingly no reliance or expectation should be formed based on these Statements. This document and the information contained herein, are not for publication or distribution, directly or indirectly, to persons in the United States (within the meaning of Regulation S under the US Securities Act of 1933, as amended (the "Securities Act") or to entities in Canada, Australia or Japan.

Carlada, Australia of Japan:
The ordinary shares of INPP have not been and will not be registered under the Securities Act and may not be offered or sold in the United States except to certain persons in offshore jurisdictions in reliance on Regulation S. Neither this document nor any copy may be taken or transmitted into or distributed in the EU, Canada, Australia, Japan or any other jurisdiction which prohibits the same except in compliance with applicable securities laws. Any failure to comply with this restriction may constitute a violation of the United States or other national securities laws.